

Provider Telehealth Toolkit Instructions

Overview

With social distancing, many providers are launching telehealth visits as a way to care for their patients virtually. CarePlus developed a telehealth awareness and engagement toolkit to support your practice with patient adoption of telehealth as a channel for care.

The turnkey set of engagement tools can be used with all patients. It includes:

Email that you can send to your patients

Note: We have provided both an html version of the email and a text version



Direct mail letter you can mail to your patients



A Frequently Asked Questions (FAQ) document that addresses many of the basic questions patients new to telehealth may have



Flyer you can hand out to patients in office, or email to patients as an attachment

Note there are two versions of this flyer so you can promote the type of telehealth visit you prefer





Provider Telehealth Toolkit Instructions

Technical requirements for using the toolkit

- You will need Adobe Acrobat that includes editing capability so that you can customize the materials
- EMAIL ONLY: If you opt to use the html version of the email, you will need someone that can update html code to insert the customized information noted

Payor agnostic materials

 All of the materials are payer agnostic so they can be used across your patient panel

Questions or need help

• Contact your designated Provider Services Executive for any assistance

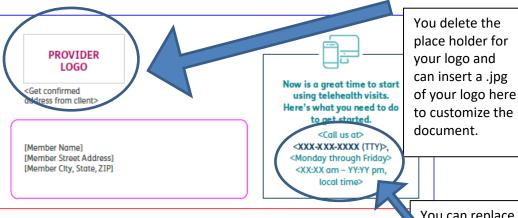




Using the toolkit

The patient letter document

Using Adobe Acrobat, open the TelehealthLetter.pdf file You have 4 areas that you can customize in the document as noted below When you have entered all of your content updates. Save the file for use.



We're offering more ways to connect for your care

Dear [First Name],

It's Important to see your doctor when you have an acute health need, and also to check in regularly to stay on track with your ongoing health conditions. That's why we offer telehealth visits, connecting you with your doctors via your <home phone, mobile phone, tablet or laptop>.

While we like to see you in our office, we can still help you manage chronic conditions or treat common nonemergency needs through a telephone call or video chat. You'll get the same individualized, quality care you've come to trust from our office—from the comfort and safety of home.

A telehealth visit is a safe and easy way to stay connected with us, helping to ensure your health remains a top priority. We look forward to helping you manage your health in a telehealth visit soon.

You can replace the filler information with the phone number patients should use to contact your office



<Provider name>
<Provider title>

Many health plans are covering telehealth visits, but please check with your plan for specifics on you benefit coverage and what medical necessity rules apply.

<Provider 1557 non discrimination disclaimer to go here. Cere nobit ideritibus aut et maximendam, soluptum rem remporem juritatur. >

<Provider telemedicine disclaimer to go here. Namene per viscou is quis remporestiis elestis aut mai perrovid quost. >

MULTIPLAN_GHHKS9JEN_C

You can replace the signature placeholder with an image of your signature – .jpg format and place your name and title where indicated

If you have an ACA 1557 non discrimination disclaimer you can insert it.





The patient email document

If you prefer to use the html version of the email, open the TelehealthEmail.html file using your browser, otherwise, you can cut and paste the text in the TelehealthEmailTextOnly.doc file directly into your email tool. You have 4 areas that you can customize in the document as noted below When you have entered all of your content updates. Save the file for use.



You delete the place holder for your logo and can insert a .jpg of your logo here to customize the document.

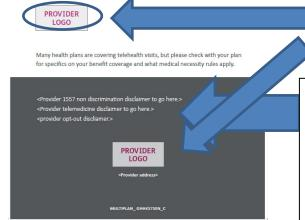
You can replace the filler information with the phone number, hours of operation, etc. for your office

to stay on track with managing your ongoing conditions. That's why we offer telehealth visits, connecting you with your doctors via your <home phone, mobile phone, tablet or laptops.

While we like to see you in our office, we can still help you manage chronic

conditions or treat common nonemergency needs through a telephone call or video chat. You'll get the same individualized, quality care you've come to trust from our office—from the comfort and safety of home.

A telehealth visit is a safe and easy way to stay connected with us, helping to ensure your health remains a top priority.



Place your logo in these two areas

If you have an ACA 1557 non discrimination disclaimer you can insert it.



The office flyer handout

Using Adobe Acrobat, open the TelehealthFlyer1.pdf file
You have 3 areas that you can customize in the document as noted below
When you have entered all of your content updates, save the file for use.

Note that there are two versions of the flyer so that if you prefer to use video chat for telehealth you can use that flyer, if you prefer phone calls an illustration indicating a phone call is also available





You delete the place holder for your logo and can insert a .jpg of your logo here to customize the document.

It's important to see your doctor when you have an acute health need or just to stay on track with managing your ongoing conditions. That's why we offer telehealth visits, connecting you with your doctors via your <home phone, mobile phone, tablet or laptop>.

While we like to see you in our office, we can still help you manage chronic conditions or treat common nonemergency needs through a telephone coil or video chat. You'll get the same individualized, quality care you've come to trust from our office—from the comfort and safety of home.

A telehealth visit is a safe and easy way to stay connected with us, helping to ensure your health remains a top priority.

Now is a great time to start using telehealth visits.

Here's what you need to do to get started:

Call us at <**XXX-XXX-XXXX** (TTY)>, <Monday through Friday> <XX:XX am – YY:YY pm, local time>

Many health plans are covering telehealth visits, but please check with your plan for specifics on your benefit coverage and what

You can replace the filler contact information for your office <Provider 1557 non discrimination disclaimer to go here. Cere nobit ideritibus aut et maximendam, soluptum rem remporem iuritatur. > <Provider telemedicine disclaimer to go here. Namenetur aciisqu isquis remporestiis elestis aut maione perrovid quost.>

PROVIDER

LOGO

If you have an ACA 1557 non discrimination disclaimer you can insert it.

The Office Flyer document – version 2

Using Adobe Acrobat, open the TelehealthFlyer2.pdf file – version 2 if you opt for this version the customization is needed

You have 3 areas that you can customize in the document as noted below When you have entered all of your content updates, save the file for use.

PROVIDER LOGO

We're offering more ways to connect for your care

Ets important to see prezi doctor when glocitisms an ecuta health need on just soving an exist with managing your organing conditions. That's ety as offer steinhealth visits, connecting you with your doctors we your interruptions, model phone, tubes or leaders.

With may this to easy you to our office, we can will have you enchange chross, conditions or treat common sometimegency sends through a selections call or states circs. You'll get the point individualities, quality are people come to hard, freehouse office. Such the control and salety of home.



A spatroath rate is cost and map may be stop a second act with an industry to extend your health assistance in the control of



You delete the place holder for your logo and can insert a .jpg of your logo here to customize the document.



Provider (TI) I non decrimentam document is go kerb, Care held blookfoar ast al meanmanians, integramtem rantporpm ballocat. Noto, Remembry collega, legals removestib elecits out molono periodid quosissa.

-Provider totomistrime disclotime intiga hole. Remembry collega (regal) rantporessib elecit aux molono, periodid quosissocat del ris Betwee pedigent fugit. Informatics corruptions fugits.

Hony faulti utone de causing nephastiti valls, but passe thack with your parche lauchts or your besett obverage and which maked recently rules spale.

toxic telephone i


You can replace the filler contact information for your office If you have an ACA 1557 non discrimination disclaimer you can insert it.





The FAQ document

Using Adobe Acrobat, open the TelehealthFAQ.pdf file You have 4 areas that you can customize in the document as noted below When you have entered all of your content updates, save the file for use.



insert it.

You can also provide any

telehealth service.

additional disclaimers you would like included related to the

